2022 Webinar Program



8 February 2022

Consequences of ocular trauma

This lecture will help viewers understand the pathophysiology and clinical

signs of ocular trauma. Consequences of ocular trauma from front (angle recession) to back (traumatic optic neuropathy) will be discussed.

60 minutes, therapeutic

8 March 2022

Macular neovascularisation, and how to not miss one

This webinar will explore different causes of macular

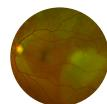


neovascularisation. The presenter will identify tips and tricks to help optometrists accurately diagnose MNV, allowing prompt management and reducing over-referral.

90 minutes, therapeutic, interactive

12 April 2022

Eyecare in cancer patients - from front to back



Introduces the anterior and posterior complications in eye cancer patients, and the side effects of anti-

60 minutes, therapeutic

cancer drugs.

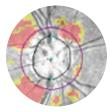






Which is which: a systematic approach to optic nerve disease diagnosis

10 May 2022



Learn new techniques to differentiate between optic nerve head diseases, and work in small groups to diagnose various optic neuropathies.

120 minutes, therapeutic, interactive

14 June 2022

When dystrophy meets low vision

This lecture outlines the challenges in diagnosing and managing retinal dystrophy patients, particularly those

with low vision. The presenters will describe an integrated approach to facilitate multidisciplinary care.

60 minutes



WWW.CFEHEDUCATION.COM

2022 Webinar Program



12 July 2022

A systemic approach to acute or transient vision loss



Causes of acute or transient vision loss can be non-urgent,

but some are vision- or sight-threatening and require timely intervention. This webinar will present a systematic, evidence-based approach for assessment and management of these patients.

60 minutes, therapeutic

13 September 2022

The challenges of high myopia

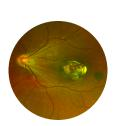
During this webinar, viewers will learn to differentiate myopic optic neuropathy from glaucoma, explore the

macular sequelae of high myopia and better understand how image interpretation may be affected by high myopia.

60 minutes, therapeutic

8 November 2022

Case study highlights from our clinic



Test your image interpretation and diagnostic skills as you work in teams to

unravel some of the clinical cases that challenged and inspired us in 2022.

90 minutes, therapeutic, interactive

9 August 2022

Patient self-help: from meditation, to diet and lifestyle

Is there enough evidence for optometrists to promote


these as management options for eye conditions? What is the best way to do it?

60 minutes

11 October 2022

Vision loss along the visual pathway

Lesions of the visual pathway may be sight and/or lifethreatening. This webinar will help viewers better



understand their clinical presentation and provide tips on interpreting associated ocular imaging.

60 minutes, therapeutic

Our work would not be possible without the generosity of Guide Dogs NSW/ACT and their supporters.



Your purchase of our educational resources helps to support both Centre for Eye Health, and Guide Dogs NSW/ACT.

Thank you.

Guide Dogs.

WWW.CFEHEDUCATION.COM